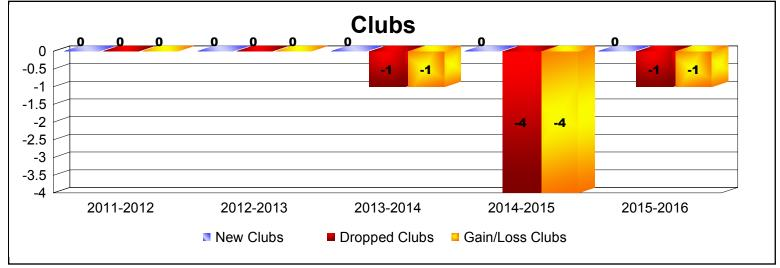
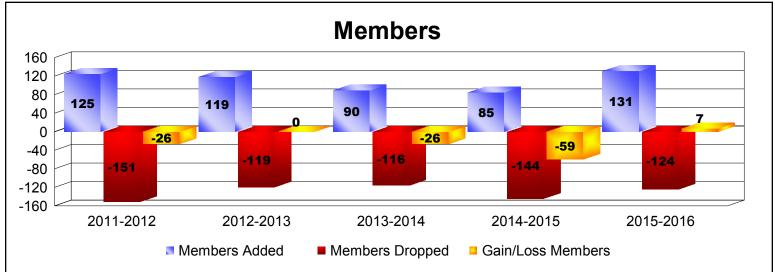
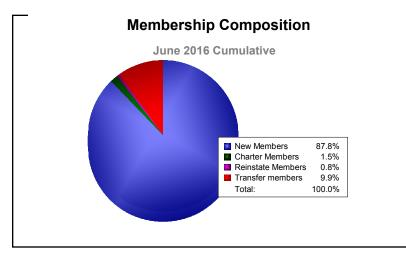
District 105 E

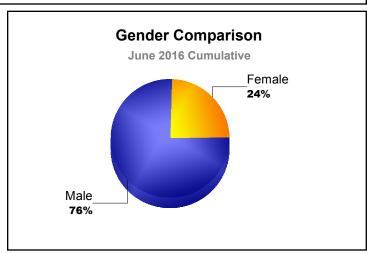
As of June 2016 Cumulative

Year	New Clubs	Dropped Clubs	Gain/ Loss Clubs	New Members	Charter Members	Reinstate Members	Transfer Members	Total Member Added	Total Members Dropped	Gain/ Loss Members
2011-2012	0	0	0	111	0	5	9	125	-151	-26
2012-2013	0	0	0	111	1	2	5	119	-119	0
2013-2014	0	-1	-1	79	1	4	6	90	-116	-26
2014-2015	0	-4	-4	72	1	1	11	85	-144	-59
2015-2016	0	-1	-1	115	2	1	13	131	-124	7
Average	0	-1	-1	98	1	3	9	110	-131	-21









MBR0065 Page 1 of 1 9/15/2016 10:46:54AM